
Advanced English Conversations: Speak Like a Native Speaker



ADVANCED ENGLISH CONVERSATIONS: BOOK 1 - SPEAK LIKE A NATIVE SPEAKER by Paul Volponi

★★★★ 5 out of 5

Language : English

File size : 239 KB

Text-to-Speech : Enabled

Screen Reader : Supported

Enhanced typesetting : Enabled

Print length : 63 pages

Lending : Enabled



Are you tired of sounding like a beginner in English? Do you want to master the art of advanced English conversation and speak like a native speaker? If so, then this comprehensive guide is for you.

What is Advanced English Conversation?

Advanced English conversation is the ability to communicate effectively and confidently in English at a high level of proficiency. It involves using complex vocabulary, sophisticated grammar structures, and idiomatic expressions. It also requires the ability to engage in abstract discussions, express nuanced opinions, and navigate the complexities of native-level English conversations.

The Benefits of Advanced English Conversation Skills

There are many benefits to developing advanced English conversation skills. These include:

- Increased confidence in speaking English
- Ability to participate in sophisticated discussions
- Improved job prospects
- Enhanced ability to travel and interact with people from different cultures
- Greater understanding of English literature and media

How to Develop Advanced English Conversation Skills

There are a number of ways to develop advanced English conversation skills. These include:

1. Immerse Yourself in English

The best way to improve your English conversation skills is to immerse yourself in the language. This can be done by:

- Watching English movies and TV shows
- Reading English books and articles
- Listening to English music and podcasts
- Speaking to native English speakers

2. Focus on Vocabulary Building

Expanding your vocabulary is essential for improving your English conversation skills. This can be done by:

- Reading challenging texts
- Using a dictionary or thesaurus
- Memorizing new words and phrases

3. Improve Your Grammar

Good grammar is essential for clear and effective communication. This can be done by:

- Studying grammar rules
- Practicing speaking and writing in English
- Getting feedback from a native English speaker

4. Practice, Practice!

The key to improving your English conversation skills is to practice regularly. This can be done by:

- Speaking English with native speakers
- Joining an English conversation group
- Taking an English course


Additional Tips for Advanced English Conversations

In addition to the tips above, there are a few other things you can do to improve your advanced English conversation skills. These include:

 Be patient and persistent. It takes time and effort to develop advanced English conversation skills.

- Don't be afraid to make mistakes. Everyone makes mistakes when they are learning a new language.
- Find a language partner or tutor who can help you practice your English conversation skills.
- Use online resources to help you learn English.

Developing advanced English conversation skills takes time and effort, but it is definitely possible. By following the tips in this guide, you can improve your fluency, expand your vocabulary, and gain the confidence you need to speak English like a native speaker.



ADVANCED ENGLISH CONVERSATIONS: BOOK 1 - SPEAK LIKE A NATIVE SPEAKER by Paul Volponi

★★★★ 5 out of 5

Language : English

File size : 239 KB

Text-to-Speech : Enabled


Screen Reader : Supported

Enhanced typesetting: Enabled

Print length : 63 pages


Lending : Enabled





Holistic Approach to Unleashing Your Best Inner Athlete

As an athlete, you know that success is not just about physical strength and endurance. It's also about mental and emotional well-being. In...



Easy Recipes And Meal Plans For Healthy Pregnancy

Congratulations on your pregnancy! This is an exciting time, but it can also be a time of change and adjustment. One of the most important things you...